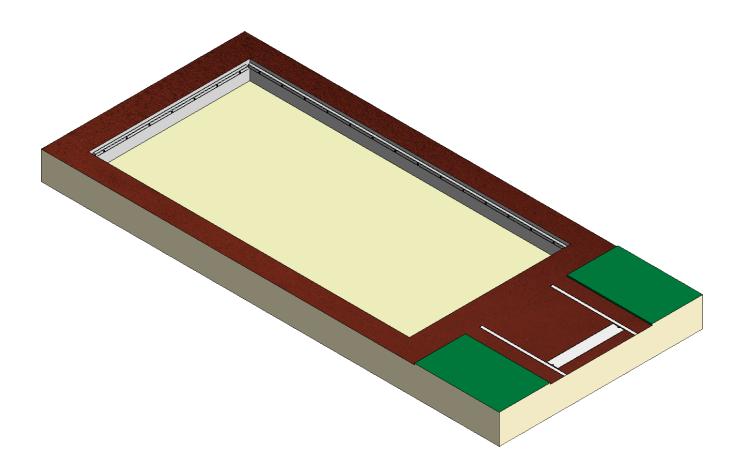
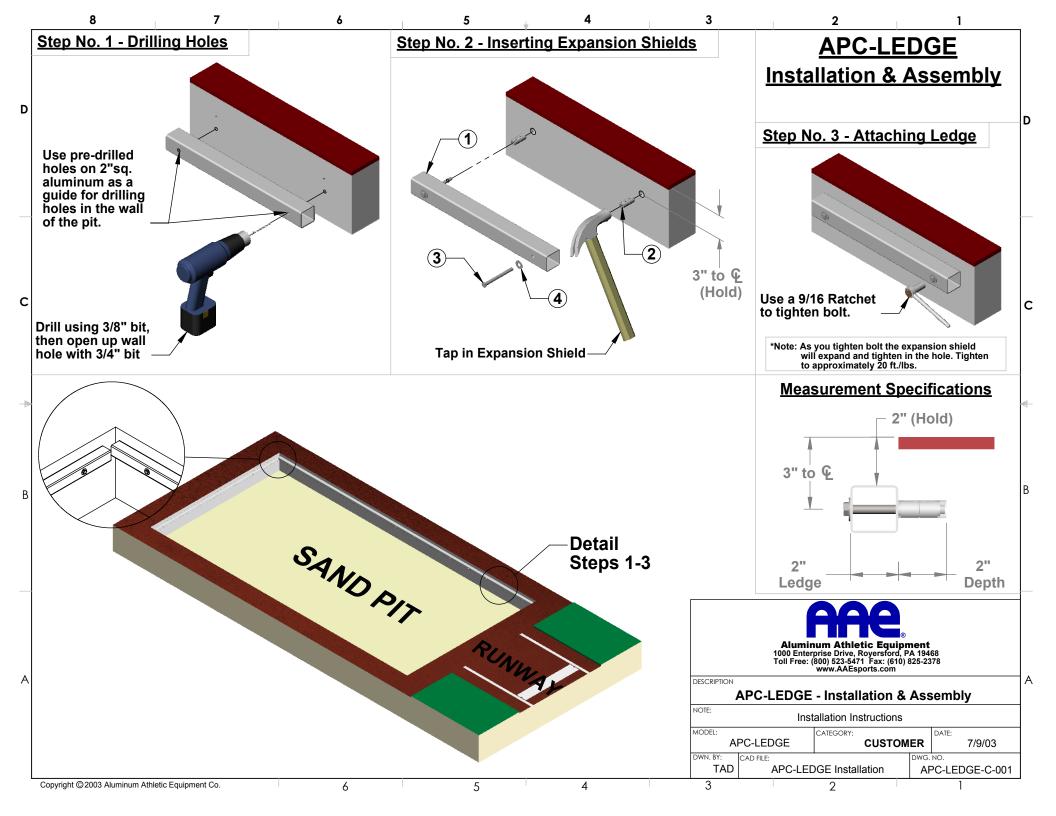
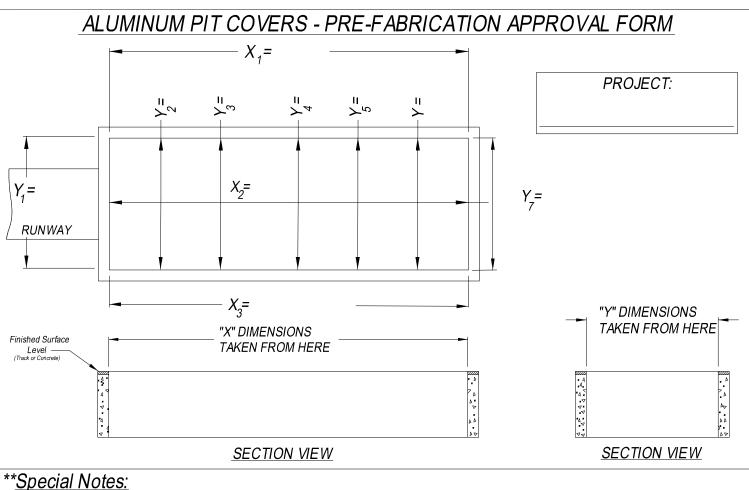
AAE Model No. APC-LEDGE Aluminum Pit Cover - Ledge









- 1) Please indicate thickness of track surface to be applied: 3/8" ___; 1/2" ___; Other ___
- 2) All syntheitc track surface material on sidewalls should be removed prior to taking measurements "X" & "Y".
- 3) Owner to purchase AAE's aluminum ledge and anchor directly to concrete walls at the proper elevation based on thickness of panels.

PRE-FABRICATION NOTE:

Based on the drawings and dimensions (shown above) submitted to AAE, the following calculations for the number and size of panels have been determined (shown below). Actual "Overall Size" of panels is less than the "Overall Opening" to allow for clearance for insertion and removal of individual panels.

IMPORTANT NOTE: AAE makes every attempt to fabricate custom panels per the field measurements provided. However, AAE can not accept responsibility for custom made panels that will not fit because of irregularities that may exist in the design and construction of the pit, that weren't specified or lie beyond our control.

Overall Size of opening:

Overall Size of panels:

Total sq. ft.:

No. and size of individual panels:

APPROVAL FOR MANUFACTURE OF CUSTOM PANELS

PROJECT: _____

CONTRACTOR: ___

APPROVED BY: _____(PLEASE PRINT)

COMPANY/SCHOOL: (PLEASE PRINT)

SIGNATURE:

DATE:

DESCRIPTION

SAND PITS WITHOUT FORMED LEDGE *IN CONCRETE WALLS*

MODEL NO. APC PANELS ITEM REV. DATE: DWG.NO. AAE-63B 7/3/03